Pew Research Center 💥

FOR RELEASE August 7, 2019

# Republicans Now Are More Open to the Idea of Expanding Presidential Power

Neither party has an edge in favorability among the public

FOR MEDIA OR OTHER INQUIRIES:

Carroll Doherty, Director of Political Research Jocelyn Kiley, Associate Director, Research Bridget Johnson, Communications Manager

202.419.4372

www.pewresearch.org

#### **RECOMMENDED CITATION**

Pew Research Center, August, 2019, "Republicans Now Are More Open to the Idea of Expanding Presidential Power"

### **About Pew Research Center**

Pew Research Center is a nonpartisan fact tank that informs the public about the issues, attitudes and trends shaping America and the world. It does not take policy positions. It conducts public opinion polling, demographic research, content analysis and other data-driven social science research. The Center studies U.S. politics and policy; journalism and media; internet, science and technology; religion and public life; Hispanic trends; global attitudes and trends; and U.S. social and demographic trends. All of the Center's reports are available at <u>www.pewresearch.org</u>. Pew Research Center is a subsidiary of The Pew Charitable Trusts, its primary funder.

© Pew Research Center 2019

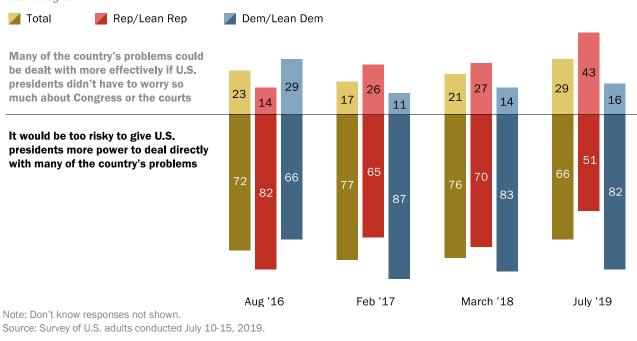
### Republicans Now Are More Open to the Idea of Expanding Presidential Power

Neither party has an edge in favorability among the public

Most Americans continue to say that it would be "too risky" to give the nation's presidents more power, but the share expressing this opinion has declined since last year, with most of the change coming among Republicans.

Currently, 66% of the public says "it would be too risky to give U.S. presidents more power to deal directly with many of the country's problems." About three-in-ten adults (29%) offer the contrasting opinion that "problems could be dealt with more effectively if U.S. presidents didn't have to worry so much about Congress or the courts." In March 2018, 76% of the public said it would be too risky to give presidents more power.

### Growing share of Republicans say the country's problems could be addressed more effectively if presidents 'didn't have to worry so much about Congress or the courts'



% who say ...

PEW RESEARCH CENTER

The survey by Pew Research Center, conducted July 10-15 among 1,502 adults, finds that Republicans' views on this question have changed markedly since last year. About half of Republicans and Republican-leaning independents (51%) now say it would be too risky to give presidents more power, down from 70% last year.

The share of Republicans who say presidents could operate more effectively if they did not have to worry so much about Congress and the courts has increased 16 percentage points since then, from 27% to 43%.

Democrats' views are virtually unchanged over the past year: Currently, 82% say it would be too risky to give presidents more power, while just 16% say presidents could be more effective with less concern over Congress and the courts.

Opinions about presidential power shifted among members of both parties following Donald Trump's election. The share of Democrats saying it would be too risky to expand presidential power increased by more than 20 percentage points (from 66% in 2016 to 87% in 2017); Democrats' views have remained fairly steady since then. Republicans moved in the opposite direction; the share saying it would be too risky fell from 82% in 2016 to 65% in 2017. Their views remained at about that level in 2018 (70%) before declining again this year.

The survey also finds that the public's views of Congress and the political parties have changed modestly since last year: 36% have a favorable opinion of Congress, compared with 30% in March 2018. Americans now have identical opinions about the Republican and Democratic parties: 45% view each party favorably. These views have changed little since January, but Democrats held a 10-point edge over the GOP in public perception last September (53% to 43%).

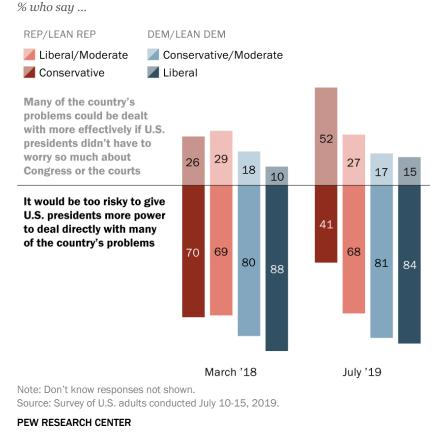
## Ideological differences among Republicans over giving presidents more power

Conservative Republicans have much more positive views of increased presidential power than a year ago. By contrast, opinions among moderate and liberal Republicans are virtually unchanged.

The share of conservative Republicans who say that presidents could deal with problems more effectively if they "didn't have to worry so much about Congress or the courts" has doubled since March 2018. Today, about half of conservative Republicans (52%) hold this view, compared with 26% a year ago.

Moderate and liberal Republicans' views on checks on presidential power have not shifted during this period. Currently, 27% of moderates and liberals say presidents would be more effective

## Sharp rise in share of conservative Republicans who have positive view of expanding presidential powers



if they were less concerned about the courts and Congress, while a 68% majority say it would be too risky to give them more power.

Democrats are not ideologically divided on the question of expanding presidential power. Nearly equal majorities of liberal Democrats (84%) and moderate to conservative Democrats (81%) perceive the expansion of presidential power over the courts and Congress as risky.

Among the public overall, younger adults are more likely than older people to say that expanding presidential power would be risky. Nearly three-quarters (74%) of adults under 50 view an expansion of the president's power as too risky, compared with 58% of those 50 and older.

In addition, 80% of those with at least a four-year college degree say it would too risky to give presidents more power, while a smaller majority of those who have not completed college (60%) say this.

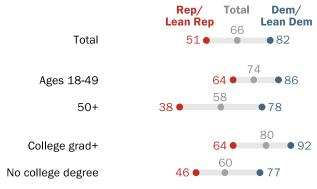
While age differences in these views are seen in both parties, they are more pronounced among Republicans than Democrats.

A majority of Republicans under age 50 (64%) say it would be too risky to give presidents more power to deal directly with problems; 38% of Republicans ages 50 and older say this. Sizable majorities of younger (86%) and older Democrats (78%) say it would be too risky to give presidents more power.

Among members of both parties, college graduates are more likely than those who have not completed college to say it would too risky to expand presidential power.

## Age, educational differences in views of giving presidents more power

% who say it would be too risky to give U.S. presidents more power to deal directly with many of the country's problems



Source: Survey of U.S. adults conducted July 10-15, 2019.

PEW RESEARCH CENTER

### Favorability ratings of Congress and the parties

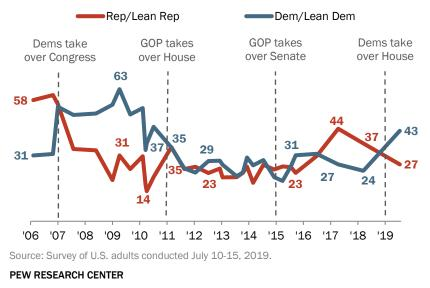
Just over a third of Americans (36%) say they have favorable view of Congress, while 59% view Congress unfavorably. Since 2017, congressional favorability has been somewhat higher than it had been in earlier in this decade.

Views of Congress have grown more positive among Democrats – and less positive among Republicans - since Democrats won control of the House of Representatives last November. Since March 2018, the share of Democrats and Democratic leaners with a favorable opinion of Congress has risen 19 percentage points from 24% to 43%. The share of Republicans with a favorable view of Congress has declined 10 points since then (37% to 27%).

Democratic favorability of \_\_\_\_\_\_ Congress is now at its highest point since the party last held the House in 2010.

## With Democrats now in control of the House, partisans trade places in views of Congress

% who have a favorable view of Congress

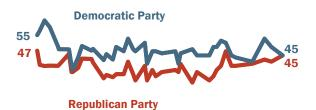


Currently, 45% of the public has a favorable opinion of the Republican Party, while 52% view the GOP unfavorably. Opinions about the Democratic Party are the same (45% favorable, 52% unfavorable).

These opinions are little changed since January, but last September, 53% Americans viewed the Democratic Party favorably, while fewer (43%) had a favorable impression of the Republican Party.

## Public expresses identical views of both parties

% who have a favorable view of the ...



2008

2019

Source: Survey of U.S. adults conducted July 10-15, 2019. PEW RESEARCH CENTER

### Acknowledgements

This report is a collaborative effort based on the input and analysis of the following individuals:

#### **Research team**

Carroll Doherty, *Director, Political Research* Jocelyn Kiley, *Associate Director, Political Research* Alec Tyson, *Senior Researcher* Hannah Hartig, *Research Associate* Bradley Jones, *Research Associate* Amina Dunn *Research Assistant* Hannah Gilberstadt, *Research Assistant* Claire Brockway, *Intern* 

#### **Communications and editorial**

Bridget Johnson, Communications Manager

#### Graphic design and web publishing

Alissa Scheller, Information Graphics Designer Sara Atske, Associate Digital Producer

### Methodology

The analysis in this report is based on telephone interviews conducted July 10-15, 2019, among a national sample of 1,502 adults, 18 years of age or older, living in all 50 U.S. states and the District of Columbia (302 respondents were interviewed on a landline telephone, and 1,200 were interviewed on a cellphone, including 807 who had no landline telephone). The survey was conducted by interviewers under the direction of Abt Associates. A combination of landline and cellphone random-digit-dial samples were used; both samples were provided by Survey Sampling International LLC. Interviews were conducted in English and Spanish. Respondents in the landline sample were selected by randomly asking for the youngest adult male or female who is now at home. Interviews in the cell sample were conducted with the person who answered the phone, if that person was an adult 18 years of age or older. The weighting procedure corrected for the different sampling rates. For detailed information about our survey methodology, see <a href="http://www.pewresearch.org/methodology/u-s-survey-research/">http://www.pewresearch.org/methodology/u-s-survey-research/</a>.

The combined landline and cellphone sample is weighted using an iterative technique that matches gender, age, education, race, Hispanic origin and nativity and region to parameters from the Census Bureau's 2017 American Community Survey one-year estimates and population density to parameters from the decennial census. The sample also is weighted to match current patterns of telephone status (landline only, cellphone only, or both landline and cellphone), based on extrapolations from the 2018 National Health Interview Survey. The weighting procedure also accounts for the fact that respondents with both landline and cell phones have a greater probability of being included in the combined sample and adjusts for household size among respondents with a landline phone. The margins of error reported and statistical tests of significance are adjusted to account for the survey's design effect, a measure of how much efficiency is lost from the weighting procedures.

The following table shows the unweighted sample sizes and the error attributable to sampling that would be expected at the 95% level of confidence for different groups in the survey:

| Survey conducted July 10 | -15, 2019                 |                       |
|--------------------------|---------------------------|-----------------------|
| Group                    | Unweighted<br>sample size | Plus or minus         |
| Total sample             | 1,502                     | 3.0 percentage points |
| Half-form                | 750                       | 4.2 percentage points |
| Rep/Lean Rep             | 691                       | 4.4 percentage points |
| Half-form                | 341                       | 6.3 percentage points |
| Dem/Lean Dem             | 683                       | 4.4 percentage points |
| Half-form                | 341                       | 6.3 percentage points |

Sample sizes and sampling errors for other subgroups are available upon request.

In addition to sampling error, one should bear in mind that question wording and practical difficulties in conducting surveys can introduce error or bias into the findings of opinion polls.

Pew Research Center undertakes all polling activity, including calls to mobile telephone numbers, in compliance with the Telephone Consumer Protection Act and other applicable laws.

Pew Research Center is a nonprofit, tax-exempt 501(c)(3) organization and a subsidiary of The Pew Charitable Trusts, its primary funder.

© Pew Research Center, 2019

PEW RESEARCH CENTER

#### PEW RESEARCH CENTER JULY 2019 POLITICAL SURVEY FINAL TOPLINE JULY 10-15, 2019 N= 1,502

#### QUESTIONS 1, 10, 16-17, 19, 25b PREVIOUSLY RELEASED

#### NO QUESTIONS 2-9, 11-15, 18, 20-24

#### **QUESTION 25a HELD FOR FUTURE RELEASE**

#### ASK ALL:

Q.25 As I read some pairs of statements, please tell me whether the FIRST statement or the SECOND statement comes closer to your own views — even if neither is exactly right. The first pair is [READ AND RANDOMIZE PAIRS; FOR ITEMS a. and b., RANDOMIZE STATEMENTS WITHIN PAIRS. FOR ITEM c., READ STATEMENTS IN ORDER]. Next, [NEXT PAIR]? [IF NECESSARY: "Which statement comes closer to your views, even if neither is exactly right?"]

#### ASK FORM 1 ONLY [N=750]:

| c.F1                        | Many of the country's<br>problems could be dealt with<br>more effectively if U.S.<br>presidents didn't have to<br>worry so much about<br><u>Congress or the courts</u> | It would be too risky to<br>give U.S. presidents more<br>power to deal directly with<br>many of the country's<br><u>problems</u> | <b>(VOL.)</b><br>Both/Neither/<br><u>DK/Ref</u> |
|-----------------------------|--|--|---|
| July 10-15, 2019            | 29   | 66   | 5   |
| Mar 7-14, 2018              | 21   | 76   | 3   |
| Feb 7-12, 2017 <sup>1</sup> | 17   | 77   | 6   |
| Aug 9-16, 2016 <sup>2</sup> | 23   | 72   | 5   |

#### NO QUESTIONS 26-29, 31-32, 34, 36, 38-39, 42-58, 61

#### **QUESTION 30 HELD FOR FUTURE RELASE**

#### QUESTIONS 33, 35, 37, 40-41, 59-60 PREVIOUSLY RELEASED

#### ASK ALL:

Q.62 Next, would you say your overall opinion of [INSERT ITEM; RANDOMIZE ITEMS a-d AS A BLOCK FOLLOWED BY ITEMS e-g RANDOMIZED AS A BLOCK] is very favorable, mostly favorable, mostly UNfavorable, or very unfavorable? [INTERVIEWERS: PROBE TO DISTINGUISH BETWEEN "NEVER HEARD OF" AND "CAN'T RATE."] How about [NEXT ITEM]? [IF NECESSARY: Just in general, is your overall opinion of [ITEM] very favorable, mostly favorable, mostly UNfavorable, or very unfavorable?] [INTERVIEWERS: PROBE TO DISTINGUISH BETWEEN "NEVER HEARD OF" AND "CAN'T RATE."]

|    |                      | Favorable    |             |               | U            | nfavora     | ble           | Never Can't rate/ |            |  |
|----|----------------------|--------------|-------------|---------------|--------------|-------------|---------------|-------------------|------------|--|
|    |                      | <u>Total</u> | <u>Very</u> | <u>Mostly</u> | <u>Total</u> | <u>Very</u> | <u>Mostly</u> | <u>heard of</u>   | <u>Ref</u> |  |
| a. | The Republican Party |              |             |               |              |             |               |                   |            |  |
|    | July 10-15, 2019     | 45           | 12          | 33            | 52           | 27          | 24            | *                 | 3          |  |
|    | Jan 9-14, 2019       | 42           | 12          | 30            | 54           | 24          | 30            | *                 | 3          |  |
|    | Sep 18-24, 2018      | 43           | 10          | 33            | 52           | 26          | 27            | *                 | 4          |  |
|    | Mar 7-14, 2018       | 41           | 10          | 31            | 55           | 25          | 30            | *                 | 4          |  |
|    |                      |              |             |               |              |             |               |                   |            |  |

<sup>1</sup> In February 2017, item was asked as a standalone question.

In August 2016, the first statement read: "Many of the country's problems could be dealt with more effectively if U.S. presidents didn't have to worry so much about Congress or the Supreme Court."

#### Q.62 CONTINUED ...

| NTINUED                             |          |        |               |          |             |               |               |             |
|-------------------------------------|----------|--------|---------------|----------|-------------|---------------|---------------|-------------|
|                                     | _        |        |               |          | ~           |               | (VOL.)        | (VOL.)      |
|                                     |          |        | le            |          | nfavora     |               |               | Can't rate/ |
| Jun 9 19 2017                       |          |        | <u>Mostly</u> | Total    | <u>Very</u> | <u>Mostly</u> | heard of<br>* | <u>Ref</u>  |
| Jun 8-18, 2017                      | 40<br>40 | 10     | 31            | 54       | 27          | 26            |               | 5           |
| Apr 5-11, 2017                      |          | 10     | 30<br>25      | 57       | 27          | 30            | 0<br>*        | 3<br>5      |
| Jan 4-9, 2017                       | 47       | 12     | 35            | 49       | 20          | 29            | *             |             |
| Oct 20-25, 2016                     | 40       | 10     | 31            | 55       | 23          | 33            |               | 5           |
| Aug 9-16, 2016                      | 38       | 9      | 29<br>26      | 56       | 26          | 31            | 0<br>*        | 6<br>5      |
| Jun 15-26, 2016                     | 35<br>33 | 9      | 26<br>24      | 60<br>62 | 30          | 29<br>30      | *             | 5           |
| Apr 12-19, 2016                     |          | 9<br>6 | 24<br>31      |          | 32<br>26    |               | *             | 5           |
| Aug 27-Oct 4, 2015                  | 37<br>32 | 7      | 26            | 58<br>60 | 20<br>28    | 32<br>32      | *             | 7           |
| Jul 14-20, 2015                     | 41       | 9      | 20<br>32      | 53       | 28<br>24    | 29            | *             | 6           |
| Jan 7-11, 2015<br>Dec 3-7, 2014 (∪) | 37       | 9      | 28            | 57       | 24<br>26    | 32            | *             | 6           |
| Oct 14-20, 2014 (0)                 | 38       | 7      | 20<br>31      | 54       | 25          | 29            | *             | 8           |
| Jan 23-Mar 16, 2014                 | 37       | 7      | 30            | 55       | 23          | 31            | *             | 7           |
| Dec 3-8, 2013 (U)                   | 35       | 8      | 27            | 59       | 28          | 31            | 0             | 6           |
| Oct 9-13, 2013                      | 38       | 5      | 32            | 58       | 26          | 32            | *             | 4           |
| Jul 17-21, 2013                     | 33       | 7      | 25            | 58       | 25          | 34            | *             | 9           |
| Jun 12-16, 2013                     | 40       | 8      | 32            | 55       | 23          | 33            | *             | 5           |
| Jan 9-13, 2013                      | 33       | 6      | 28            | 58       | 27          | 31            | 1             | 8           |
| Dec 5-9, 2012                       | 36       | 7      | 28            | 59       | 23          | 36            | *             | 5           |
| Sep 12-16, 2012                     | 42       | í2     | 30            | 50       | 25          | 26            | *             | 8           |
| Jun 28-Jul 9, 2012                  | 36       | 9      | 27            | 56       | 28          | 28            | *             | 8           |
| Mar 7-11, 2012                      | 36       | 7      | 30            | 56       | 27          | 29            | *             | 8           |
| Jan 11-16, 2012                     | 35       | 7      | 27            | 58       | 28          | 30            | *             | 7           |
| Sep 22-Oct 4, 2011                  | 36       | 7      | 29            | 55       | 27          | 28            | *             | 9           |
| Aug 17-21, 2011                     | 34       | 5      | 29            | 59       | 27          | 32            | *             | 7           |
| Feb 22-Mar 1, 2011                  | 42       | 9      | 32            | 51       | 22          | 28            | 1             | 7           |
| Feb 2-7, 2011                       | 43       | 8      | 35            | 48       | 19          | 29            | *             | 9           |
| Aug 25-Sep 6, 2010                  | 43       | 8      | 35            | 49       | 21          | 28            | *             | 8           |
| July 1-5, 2010                      | 39       | 10     | 29            | 49       | 24          | 25            | *             | 12          |
| April 1-5, 2010                     | 37       | 8      | 29            | 53       | 26          | 27            | *             | 9           |
| Mar 18-21, 2010                     | 37       | 5      | 32            | 51       | 20          | 31            | *             | 12          |
| Feb 3-9, 2010                       | 46       | 5      | 41            | 46       | 14          | 32            | 0             | 8           |
| Aug 20-27, 2009                     | 40       | 6      | 34            | 50       | 19          | 31            | *             | 10          |
| Aug 11-17, 2009                     | 40       | 7      | 33            | 50       | 18          | 32            | *             | 10          |
| Mar 31-Apr 6, 2009                  | 40       | 7      | 33            | 51       | 17          | 34            | 0             | 9           |
| Jan 7-11, 2009                      | 40       | 5      | 35            | 55       | 21          | 34            | *             | 5           |
| Late October, 2008                  | 40       | 10     | 30            | 50       | 23          | 27            | *             | 10          |
| Mid-September, 2008                 | 47       | 11     | 36            | 46       | 22          | 24            | *             | 7           |
| August, 2008                        | 43       | 9      | 34            | 49       | 18          | 31            | 1             | 7           |
| Late May, 2008                      | 39       | 7      | 32            | 53       | 20          | 33            | *             | 8           |
| July, 2007                          | 39       | 7      | 32            | 53       | 22          | 31            | 0             | 8           |
| Early January, 2007                 | 41       | 9      | 32            | 48       | 21          | 27            | 1             | 10          |
| Late October, 2006                  | 41       | 9      | 32            | 50       | 20          | 30            | *             | 9           |
| July, 2006                          | 40       | 10     | 30            | 52       | 23          | 29            | 1             | 7           |
| April, 2006                         | 40       | 10     | 30            | 50       | 21          | 29            | *             | 10          |
| February, 2006                      | 44       | 11     | 33            | 50       | 24          | 26            | *             | 6           |
| Late October, 2005                  | 42       | 12     | 30            | 49       | 24          | 25            | *             | 9           |
| July, 2005                          | 48       | 13     | 35            | 43       | 18          | 25            | *             | 9           |
| June, 2005                          | 48       | 11     | 37            | 44       | 20          | 24            | 0             | 8           |
| December, 2004                      | 52       | 15     | 37            | 42       | 17          | 25            | 0             | 6           |
| June, 2004                          | 51       | 12     | <i>39</i>     | 40       | 14          | 26            | 0             | 9           |
| Early February, 2004                | 52       | 14     | 38            | 42       | 16          | 26            | *             | 6           |
| June, 2003                          | 58       | 14     | 44            | 33       | 10          | 23            | 0             | 9           |
| April, 2003                         | 63       | 14     | 49            | 31       | 10          | 21            | *             | 6           |
| December, 2002                      | 59       | 18     | 41            | 33       | 11          | 22            | ጥ             | 8           |

#### PEW RESEARCH CENTER

#### Q.62 CONTINUED ...

b.

| ONTINUED                             |          |                       |                     |                    |                   |                     |               |                  |
|--------------------------------------|----------|-----------------------|---------------------|--------------------|-------------------|---------------------|---------------|------------------|
|                                      | -        |                       |                     |                    | <i>c</i>          |                     | (VOL.)        | (VOL.)           |
|                                      |          | avorat<br><u>Very</u> | le                  |                    | nfavora           |                     |               | Can't rate/      |
| July, 2001                           | 48       | <u>very</u><br>11     | <u>Mostly</u><br>37 | <u>Total</u><br>42 | <u>Very</u><br>15 | <u>Mostly</u><br>27 | heard of<br>* | <u>Ref</u><br>10 |
| January, 2001                        | 56       | 13                    | 43                  | 35                 | 13                | 22                  | *             | 9                |
| September, 2000 (RVs)                | 53       | 11                    | 42                  | 40                 | 12                | 28                  | 0             | 7                |
| August, 1999                         | 53       | 8                     | 45                  | 43                 | 12                | 31                  | *             | 4                |
| February, 1999                       | 44       | 7                     | 37                  | 51                 | 15                | 36                  | 0             | 5                |
| January, 1999                        | 44       | ,<br>10               | 34                  | 50                 | 23                | 27                  | 0             | 6                |
| Early December, 1998                 | 46       | 11                    | 35                  | 47                 | 20                | 27                  | *             | 7                |
| Early October, 1998 (RVs)            | 52       | 9                     | 43                  | 42                 | 14                | 28                  | 0             | 6                |
| Early September, 1998                | 56       | 9                     | 47                  | 37                 | 11                | 26                  | *             | 7                |
| March, 1998                          | 50       | 10                    | 40                  | 43                 | 12                | 31                  | *             | 7                |
| August, 1997                         | 47       | 9                     | 38                  | 47                 | 11                | 36                  | *             | 6                |
| June, 1997                           | 51       | 8                     | 43                  | 42                 | 11                | 31                  | 1             | 6                |
| January, 1997                        | 52       | 8                     | 44                  | 43                 | 10                | 33                  | *             | 5                |
| October, 1995                        | 52       | 10                    | 42                  | 44                 | 16                | 28                  | *             | 4                |
| December, 1994                       | 67       | 21                    | 46                  | 27                 | 8                 | 19                  | *             | 6                |
| July, 1994                           | 63       | 12                    | 51                  | 33                 | 8                 | 25                  | *             | 4                |
| May, 1993                            | 54       | 12                    | 42                  | 35                 | 10                | 25                  | 0             | 11               |
| July, 1992                           | 46       | 9                     | 37                  | 48                 | 17                | 31                  | *             | 6                |
| The Democratic Party                 |          |                       |                     |                    |                   |                     |               |                  |
| July 10-15, 2019                     | 45       | 10                    | 35                  | 52                 | 27                | 24                  | 0             | 3                |
| Jan 9-14, 2019                       | 49       | 12                    | 38                  | 47                 | 25                | 21                  | *             | 4                |
| Sep 18-24, 2018                      | 53       | 13                    | 40                  | 42                 | 20                | 22                  | *             | 4                |
| Mar 7-14, 2018                       | 42       | 8                     | 35                  | 54                 | 24                | 30                  | *             | 4                |
| Jun 8-18, 2017                       | 44       | 12                    | 32                  | 50                 | 24                | 26                  | *             | 5                |
| Apr 5-11, 2017                       | 45       | 11                    | 34                  | 51                 | 26                | 25                  | *             | 4                |
| Jan 4-9, 2017                        | 51       | 13                    | 38                  | 45                 | 18                | 26                  | *             | 4                |
| Oct 20-25, 2016                      | 52       | 15                    | 37                  | 45                 | 22                | 22                  | *             | 4                |
| Aug 9-16, 2016                       | 49       | 15                    | 35                  | 46                 | 22                | 24                  | *             | 5                |
| Jun 15-26, 2016                      | 49       | 17                    | 33                  | 46                 | 23                | 23                  | *             | 5                |
| Apr 12-19, 2016                      | 45       | 14                    | 31                  | 50                 | 27                | 23                  | *             | 4                |
| Aug 27-Oct 4, 2015                   | 45       | 10                    | 35<br>26            | 50                 | 24                | 26                  |               | 5                |
| Jul 14-20, 2015                      | 48<br>46 | 12<br>12              | 36<br>24            | 47                 | 22                | 25                  | 0<br>*        | 5<br>6           |
| Jan 7-11, 2015                       | 40<br>41 | 12                    | 34<br>30            | 48<br>54           | 21<br>26          | 28<br>28            | *             | 5                |
| Dec 3-7, 2014 (U)<br>Oct 15-20, 2014 | 47       | 11                    | 35                  | 46                 | 20<br>21          | 25                  | *             | 7                |
| Jan 23-Mar 16, 2014                  | 46       | 12                    | 34                  | 47                 | 23                | 23                  | *             | 7                |
| Dec 3-8, 2013 (U)                    | 47       | 15                    | 32                  | 48                 | 24                | 24                  | *             | 5                |
| Oct 9-13, 2013                       | 47       | 9                     | 39                  | 48                 | 22                | 27                  | 0             | 4                |
| Jul 17-21, 2013                      | 41       | 10                    | 31                  | 50                 | 23                | 28                  | *             | 9                |
| Jun 12-16, 2013                      | 51       | 14                    | 37                  | 45                 | 19                | 26                  | 0             | 5                |
| Jan 9-13, 2013                       | 47       | 13                    | 34                  | 46                 | 18                | 28                  | *             | 7                |
| Dec 5-9, 2012                        | 48       | 11                    | 37                  | 47                 | 23                | 25                  | 1             | 4                |
| Sep 12-16, 2012                      | 53       | 21                    | 32                  | 40                 | 18                | 22                  | *             | 7                |
| Jun 28-Jul 9, 2012                   | 47       | 14                    | 33                  | 45                 | 21                | 24                  | *             | 8                |
| Mar 7-11, 2012                       | 49       | 14                    | 36                  | 43                 | 18                | 25                  | *             | 7                |
| Jan 11-16, 2012                      | 43       | 13                    | 29                  | 51                 | 23                | 28                  | *             | 7                |
| Sep 22-Oct 4, 2011                   | 46       | 13                    | 32                  | 45                 | 19                | 26                  | *             | 9                |
| Aug 17-21, 2011                      | 43       | 9                     | 34                  | 50                 | 21                | 29                  | *             | 7                |
| Feb 22-Mar 1, 2011                   | 48       | 14                    | 34                  | 45                 | 18                | 27                  | *             | 6                |
| Feb 2-7, 2011                        | 47       | 13                    | 35                  | 46                 | 17                | 29                  | *             | 6                |
| Aug 25-Sep 6, 2010                   | 50       | 13                    | 36                  | 44                 | 20                | 24                  | *             | 7                |
| July 1-5, 2010                       | 44       | 12                    | 31                  | 45                 | 22                | 23                  | *             | 11               |
| April 1-5, 2010                      | 38       | 9                     | 29                  | 52                 | 27                | 25                  | *             | 9                |
| Mar 18-21, 2010                      | 40       | 8                     | 32                  | 49                 | 25                | 24                  | ф<br>(        | 11               |

#### Q.62 CONTINUED ....

| 62 C | ONTINUED                     |          |                  |                      |          |                   |                     |          |                 |
|------|------------------------------|----------|------------------|----------------------|----------|-------------------|---------------------|----------|-----------------|
|      |                              | -        |                  | .1                   |          | <i>c</i>          | h.l.,               | (VOL.)   | (VOL.)          |
|      |                              |          |                  | ole<br><u>Mostly</u> | Total    |                   | ble                 | heard of | Can't rate/     |
|      | Feb 3-9, 2010                | 48       | <u>very</u><br>9 | <u>39</u>            | 44       | <u>Very</u><br>17 | <u>Mostly</u><br>27 | *        | <u>Ref</u><br>8 |
|      | Aug 20-27, 2009              | 48       | 11               | 37                   | 43       | 19                | 24                  | *        | 10              |
|      | Aug 11-17, 2009              | 49       | 12               | 37                   | 40       | 16                | 25                  | *        | 10              |
|      | Mar 31-Apr 6, 2009           | 59       | 15               | 44                   | 34       | 13                | 21                  | *        | 7               |
|      | Jan 7-11, 2009               | 62       | 19               | 43                   | 32       | 12                | 20                  | *        | 6               |
|      | Late October, 2008           | 57       | 19               | 38                   | 33       | 15                | 18                  | *        | 10              |
|      | Mid-September, 2008          | 55       | 18               | 37                   | 39       | 14                | 25                  | *        | 6               |
|      | August, 2008                 | 57       | 16               | 41                   | 37       | 13                | 24                  | *        | 6               |
|      | Late May, 2008               | 57       | 14               | 43                   | 37       | 14                | 23                  | *        | 6               |
|      | July, 2007                   | 51       | 13               | 38                   | 41       | 14                | 27                  | 0        | 8               |
|      | Early January, 2007          | 54       | 15               | 39                   | 35       | 12                | 23                  | *        | 11              |
|      | Late October, 2006           | 53       | 13               | 40                   | 36       | 11                | 25                  | *        | 11              |
|      | July, 2006                   | 47       | 13               | 34                   | 44       | 13                | 31                  | 2        | 7               |
|      | April, 2006                  | 47       | 12               | 35                   | 42       | 14                | 28                  | *        | 11              |
|      | February, 2006               | 48       | 14               | 34                   | 44       | 17                | 27                  | 0        | 8               |
|      | Late October, 2005           | 49       | 14               | 35                   | 41       | 15                | 26                  | *        | 10              |
|      | July, 2005                   | 50       | 15               | 35                   | 41       | 14                | 27                  | *        | 9               |
|      | June, 2005                   | 52<br>53 | 12<br>13         | 40<br>40             | 39       | 13<br>14          | 26<br>27            | *        | 9<br>6          |
|      | December, 2004<br>June, 2004 | 55       | 12               | 40<br>42             | 41<br>36 | 14<br>11          | 27<br>25            | 0        | 10              |
|      | Early February, 2004         | 58       | 14               | 42<br>44             | 37       | 9                 | 28                  | *        | 5               |
|      | June, 2003                   | 54       | 11               | 43                   | 38       | 10                | 28                  | 0        | 8               |
|      | April, 2003                  | 57       | 13               | 44                   | 36       | 11                | 25                  | *        | 7               |
|      | December, 2002               | 54       | 15               | 39                   | 37       | 10                | 27                  | *        | ,<br>9          |
|      | July, 2001                   | 58       | 18               | 40                   | 34       | 10                | 24                  | *        | 8               |
|      | January, 2001                | 60       | 18               | 42                   | 30       | 9                 | 21                  | 1        | 9               |
|      | September, 2000 (RVs)        | 60       | 16               | 44                   | 35       | 12                | 23                  | *        | 9<br>5          |
|      | August, 1999                 | 59       | 14               | 45                   | 37       | 9                 | 28                  | *        | 4               |
|      | February, 1999               | 58       | 11               | 47                   | 37       | 11                | 26                  | 0        | 5               |
|      | January, 1999                | 55       | 14               | 41                   | 38       | 12                | 26                  | 0        | 7               |
|      | Early December, 1998         | 59       | 18               | 41                   | 34       | 10                | 24                  | 0        | 7               |
|      | Early October, 1998 (RVs)    | 56       | 11               | 45                   | 38       | 9                 | 29                  | *        | 6               |
|      | Early September, 1998        | 60       | 13               | 47                   | 33       | 8                 | 25                  | *        | 7               |
|      | March, 1998                  | 58       | 15               | 43                   | 36       | 10                | 26                  | *        | 6               |
|      | August, 1997                 | 52       | 11               | 41                   | 42       | 10                | 32                  | 0        | 6               |
|      | June, 1997                   | 61       | 10               | 51                   | 33       | 8                 | 25                  | *        | 6               |
|      | January, 1997                | 60       | 13               | 47                   | 35       | 7                 | 28                  | *        | 5<br>3          |
|      | October, 1995                | 49<br>50 | 9                | 40                   | 48       | 11                | 37                  | 0<br>*   | 3<br>6          |
|      | December, 1994               | 50       | 13               | 37<br>40             | 44<br>24 | 13<br>7           | 31<br>27            | *        | 6<br>4          |
|      | July, 1994<br>May, 1993      | 62<br>57 | 13<br>14         | 49<br>43             | 34<br>34 | 9                 | 27<br>25            | 0        | 9               |
|      | July, 1992                   | 61       | 17               | 43<br>44             | 33       | 9                 | 23                  | *        | 6               |
|      | July, 1992                   | 01       | 17               | 77                   | 55       | 2                 | 27                  |          | 0               |
| c.   | Congress                     |          |                  |                      |          |                   |                     |          |                 |
| -    | July 10-15, 2019             | 36       | 6                | 30                   | 59       | 23                | 36                  | 0        | 5               |
|      | Mar 7-14, 2018               | 30       | 4                | 26                   | 67       | 27                | 40                  | *        | 3               |
|      | Apr 5-11, 2017               | 34       | 5                | 29                   | 62       | 24                | 38                  | *        | 4               |
|      | Jun 15-26, 2016              | 31       | 10               | 22                   | 63       | 29                | 34                  | *        | 5               |
|      | Sep 22-27, 2015              | 27       | 4                | 23                   | 69       | 29                | 40                  | 0        | 5<br>4          |
|      | Jul 14-20, 2015              | 25       | 5                | 20                   | 69       | 31                | 38                  | *        | 5               |
|      | Mar 25-29, 2015              | 22       | 4                | 18                   | 72       | 34                | 38                  | *        | 5<br>5<br>7     |
|      | Dec 3-7, 2014 (U)            | 22       | 4                | 18                   | 71       | 34                | 37                  | *        |                 |
|      | Jul 8-14, 2014               | 28       | 5                | 23                   | 69       | 28                | 41                  | *        | 4               |
|      | Feb 12-Feb 26, 2014          | 23       | 5                | 18                   | 72       | 35                | 37                  | *        | 5               |
|      | Dec 3-8, 2013 (U)            | 27       | 6                | 21                   | 67       | 32                | 35                  | *        | 6               |
|      |                              |          |                  |                      |          |                   |                     |          |                 |

#### Q.62 CONTINUED ....

| ITINUED                              |          |             |               |              |             |               |          |             |
|--------------------------------------|----------|-------------|---------------|--------------|-------------|---------------|----------|-------------|
|                                      | _        |             |               |              |             |               | (VOL.)   | (VOL.)      |
|                                      |          |             | ole           |              |             | ble           |          | Can't rate/ |
| 0+012 2012                           |          | <u>Very</u> | <u>Mostly</u> | <u>Total</u> | <u>Very</u> | <u>Mostly</u> | heard of | Ref         |
| Oct 9-13, 2013                       | 23       | 4           | 19            | 73           | 32          | 42            | 0<br>*   | 4           |
| Jul 17-21, 2013                      | 21       | 3           | 18            | 70           | 33          | 37            | *        | 9           |
| Jan 9-13, 2013                       | 23       | 4           | 19<br>22      | 68           | 32          | 36            |          | 9           |
| Dec 5-9, 2012                        | 27       | 4           | 22            | 67           | 24          | 43            | 1<br>*   | 6           |
| Jun 28-Jul 9, 2012                   | 27       | 5           | 22            | 65           | 30          | 35            | *        | 8           |
| Jan 11-16, 2012                      | 23       | 5           | 18            | 69<br>70     | 33          | 36            |          | 8           |
| Aug 17-21, 2011                      | 25       | 4           | 21            | 70           | 30          | 40<br>26      | 4        | 6           |
| Feb 22-Mar 1, 2011                   | 34       | 4           | 30<br>27      | 57           | 21          | 36            | 1<br>*   | 8           |
| July 1-5, 2010                       | 33       | 6<br>3      | 27            | 56<br>65     | 23          | 33            | *        | 11          |
| April 1-5, 2010                      | 25       | 3<br>3      | 22            | 65           | 30          | 36            | *        | 9<br>12     |
| Mar 18-21, 2010                      | 26<br>41 | 3           | 23            | 62<br>50     | 23<br>17    | 39<br>34      | 0        | 9           |
| Feb 3-9, 2010                        | 37       | 4           | 38<br>33      | 50           | 20          | 34<br>32      | 0<br>*   | 9<br>11     |
| Aug 20-27, 2009                      | 50       | 4<br>10     | 40            |              | 20<br>15    |               | *        | 7           |
| Mar 31-Apr 6, 2009                   | 40       | 10<br>5     | 40<br>35      | 43<br>52     | 20          | 28<br>32      | *        | 8           |
| Jan 7-11, 2009<br>Late May, 2008     | 40<br>41 | 6           | 35            | 52           | 20<br>17    | 32<br>34      | 0        | 8<br>8      |
|                                      | 41       | 6           | 35            | 51           | 16          | 35            | 0        | 8           |
| July, 2007<br>Early January, 2007    | 53       | 11          | 42            | 38           | 9           | 29            | 1        | 8           |
|                                      | 41       | 5           | 42<br>36      | 46           | 9<br>15     | 29<br>31      | 1<br>*   | 13          |
| Late October, 2006<br>February, 2006 | 44       | 6           | 38            | 40           | 14          | 33            | 0        | 9           |
| Late October, 2005                   | 45       | 7           | 38            | 45           | 13          | 32            | *        | 10          |
| July, 2005                           | 49       | 6           | 43            | 40           | 11          | 29            | *        | 11          |
| June, 2005                           | 49       | 6           | 43            | 40           | 10          | 30            | *        | 11          |
| June, 2004                           | 56       | 7           | 49            | 33           | 7           | 26            | *        | 11          |
| July, 2001                           | 57       | 7           | 50            | 32           | 8           | 20            | *        | 11          |
| March, 2001                          | 56       | 6           | 50            | 36           | 10          | 26            | 1        | 7           |
| January, 2001                        | 64       | 10          | 50<br>54      | 23           | 5           | 18            | 1        | 12          |
| September, 2000 (RVs)                | 61       | 8           | 53            | 32           | 5           | 27            | *        | 7           |
| August, 1999                         | 63       | 8           | 55            | 34           | 7           | 27            | *        | 3           |
| June, 1999                           | 56       | 9           | 47            | 39           | ý<br>9      | 30            | *        | 5           |
| February, 1999                       | 52       | 4           | 48            | 44           | 8           | 36            | 0        | 4           |
| January, 1999                        | 48       | 7           | 41            | 45           | 15          | 30            | Õ        | 7           |
| Early December, 1998                 | 52       | 11          | 41            | 41           | 12          | 29            | 0        | 7           |
| Early October, 1998 (RVs)            | 62       | 7           | 55            | 33           | 8           | 25            | 0        | 5           |
| Early September, 1998                | 66       | 7           | 59            | 27           | 5           | 22            | 0        | 7           |
| October, 1997                        | 53       | 5           | 48            | 44           | 11          | 33            | 0        | 3           |
| August, 1997                         | 50       | 6           | 44            | 44           | 11          | 33            | 0        | 6           |
| June, 1997                           | 52       | 4           | 48            | 42           | 8           | 34            | 0        | 6           |
| May, 1997                            | 49       | 5           | 44            | 42           | 10          | 32            | *        | 9           |
| February, 1997                       | 52       | 6           | 46            | 40           | 9           | 31            | *        | 8           |
| January, 1997                        | 56       | 6           | 50            | 40           | 8           | 32            | *        | 4           |
| June, 1996                           | 45       | 6           | 39            | 50           | 12          | 38            | *        | 5           |
| April, 1996                          | 45       | 6           | 39            | 50           | 13          | 37            | 0        | 5           |
| January, 1996                        | 42       | 4           | 38            | 54           | 16          | 38            | *        | 4           |
| October, 1995                        | 42       | 4           | 38            | 55           | 13          | 42            | 0        | 3           |
| August, 1995                         | 45       | 5           | 40            | 47           | 13          | 34            | *        | 7           |
| June, 1995                           | 53       | 8           | 45            | 42           | 11          | 31            | *        | 5           |
| February, 1995                       | 54       | 10          | 44            | 37           | 10          | 27            | 0        | 9           |
| July, 1994                           | 53       | 7           | 46            | 43           | 9           | 34            | *        | 4           |
| May, 1993                            | 43       | 8           | 35            | 48           | 13          | 35            | 0        | 9           |
| November, 1991                       | 51       | 7           | 44            | 43           | 9           | 34            | 0        | 6           |
| March, 1991                          | 66       | 16          | 50            | 26           | 7           | 19            | 0        | 8           |
| May, 1990                            | 59       | 6           | 53            | 34           | 9           | 25            | 1        | 6           |
| May, 1988                            | 64       | 8           | 56            | 28           | 5           | 23            | 0        | 8           |
| January, 1988                        | 64       | 6           | 58            | 29           | 4           | 25            | 0        | 7           |
|                                      |          |             |               |              |             |               |          |             |

#### Q.62 CONTINUED ...

|    |                    |          |          |          |       |         |        | (VOL.)   | (VOL.)      |
|----|--------------------|----------|----------|----------|-------|---------|--------|----------|-------------|
|    |                    | F        | avoral   | ble      | U     | nfavora | ble    |          | Can't rate/ |
|    |                    | Total    | Very     | Mostly   | Total | Very    | Mostly | heard of | Ref         |
|    | May, 1987          | 74       | 10       | 64       | 20    | 4       | 16     | *        | 6           |
|    | January, 1987      | 59       | 7        | 52       | 31    | 8       | 23     | 0        | 10          |
|    | July, 1985         | 67       | 9        | 58       | 26    | 5       | 21     | *        | 7           |
|    | 54,77 1900         | 07       | 2        | 20       | 20    | 5       |        |          | •           |
| d. | The Supreme Court  |          |          |          |       |         |        |          |             |
|    | July 10-15, 2019   | 62       | 14       | 48       | 31    | 9       | 22     | *        | 7           |
|    | Jan 9-14, 2019     | 70       | 16       | 55       | 23    | 7       | 16     | *        | 6           |
|    | Mar 7-14, 2018     | 66       | 11       | 55       | 28    | 8       | 20     | *        | 5           |
|    | Aug 9-16, 2016     | 60       | 11       | 48       | 32    | 10      | 22     | *        | 8           |
|    | Jun 15-26, 2016    | 62       | 16       | 47       | 29    | 9       | 20     | 1        | 8           |
|    | Sep 22-27, 2015    | 50       | 8        | 42       | 42    | 17      | 25     | 1        | 7           |
|    | Jul 14-20, 2015    | 48       | 9        | 39       | 43    | 17      | 26     | *        | 9           |
|    | Mar 25-29, 2015    | 40<br>50 | 8        | 42       | 39    | 12      | 26     | 1        | 11          |
|    |                    | 50       | 8        | 42<br>44 | 39    | 14      | 20     | 1        | 9           |
|    | Jul 8-14, 2014     |          |          |          |       |         |        | 1<br>*   |             |
|    | Apr 23-27, 2014    | 56       | 11       | 44       | 35    | 12      | 23     |          | 9           |
|    | Jul 17-21, 2013    | 48       | 7        | 41       | 38    | 14      | 24     | 1        | 13          |
|    | Mar 13-17, 2013    | 52       | 7        | 45       | 31    | 10      | 21     | 2        | 15          |
|    | Dec 5-9, 2012      | 53       | 8        | 45       | 36    | 12      | 24     | 1        | 10          |
|    | Jun 28-Jul 9, 2012 | 51       | 10       | 41       | 37    | 14      | 23     | 1        | 11          |
|    | Apr 4-15, 2012     | 52       | 11       | 41       | 29    | 10      | 20     | *        | 18          |
|    | July 1-5, 2010     | 58       | 9        | 49       | 25    | 8       | 17     | 1        | 16          |
|    | Feb 3-9, 2010      | 58       | 8        | 50       | 27    | 8       | 19     | *        | 15          |
|    | Mar 31-Apr 6, 2009 | 64       | 8        | 56       | 21    | 6       | 15     | 0        | 15          |
|    | April, 2008        | 65       | 15       | 50       | 25    | 7       | 18     | *        | 10          |
|    | July, 2007         | 57       | 12       | 45       | 29    | 9       | 20     | 0        | 14          |
|    | January, 2007      | 72       | 18       | 54       | 17    | 3       | 14     | 2        | 9           |
|    | July, 2006         | 63       | 7        | 56       | 27    | 8       | 19     | 1        | 9           |
|    | February, 2006     | 60       | 16       | 44       | 28    | 10      | 18     | *        | 12          |
|    | Late October, 2005 | 62       | 12       | 50       | 27    | 10      | 17     | *        | 11          |
|    | July, 2005         | 61       | 12       | 49       | 28    | 10      | 18     | *        | 11          |
|    | June, 2005         | 57       | 8        | 49       | 30    | 8       | 22     | *        | 13          |
|    | July, 2001         | 70       | 15       | 55       | 20    | 6       | 14     | *        | 10          |
|    | March, 2001        | 72       | 15       | 57       | 20    | 5       | 15     | *        | 8           |
|    | January, 2001      | 68       | 18       | 50       | 21    | 8       | 13     | 1        | 10          |
|    | October, 1997      | 77       | 13       | 64       | 18    | 6       | 12     | *        | 5           |
|    | May, 1997          | 72       | 16       | 56       | 22    | 5       | 17     | 0        | 6           |
|    | July, 1994         | 80       | 18       | 62       | 16    | 3       | 13     | *        | 4           |
|    | May, 1993          | 73       | 17       | 56       | 18    | 4       | 14     | 0        | 9           |
|    | November, 1991     | 72       | 18       | 54       | 21    | 5       | 16     | 0        | 7           |
|    | May, 1990          | 65       | 10       | 55       | 25    | 7       | 18     | 1        | 9           |
|    | January, 1988      | 79       | 14       | 65       | 13    | 2       | 11     | *        | 8           |
|    | May, 1987          | 79       | 13       | 63       | 17    | 2       | 15     | *        | 7           |
|    |                    | 76<br>64 | 13<br>17 | 63<br>47 | 28    | 2<br>7  | 21     |          | 8           |
|    | Roper: March 1985  | 04       | 1/       | 4/       | 20    | /       | 21     |          | 0           |

QUESTIONS 62e, 62f, 62g, 63, 75-76, 78, 105 HELD FOR FUTURE RELEASE

NO QUESTIONS 64, 66, 68-74, 77, 79, 81-84, 86-89, 92-94, 97-98, 100-101, 104 QUESTIONS 65, 67, 80, 85, 90-91, 95-96, 99, 102-103 PREVIOUSLY RELEASED

#### PEW RESEARCH CENTER

ASK ALL:PARTYIn politics TODAY, do you consider yourself a Republican, Democrat, or independent?ASK IF INDEP/NO PREF/OTHER/DK/REF (PARTY=3,4,5,9):PARTYLNAs of today do you lean more to the Republican Party or more to the Democratic Party?

|                    |                   |              |              | (VOL.)     | (VOL.)   |               |              |              |
|--------------------|-------------------|--------------|--------------|------------|----------|---------------|--------------|--------------|
|                    |                   | _            |              | No         | Other    |               | Lean         | Lean         |
|                    | <u>Republican</u> |              | Independent  | •          | • •      | <u>DK/Ref</u> | <u>Rep</u>   | <u>Dem</u>   |
| July 10-15, 2019   | 28                | 30           | 36           | 3          | 1        | 2             | 15           | 17           |
| Mar 20-25, 2019    | 26                | 30           | 37           | 3          | 1        | 3             | 14           | 19           |
| Jan 9-14, 2019     | 25                | 31           | 40           | 2          | 1        | 2             | 16           | 18           |
| Sep 18-24, 2018    | 25                | 32           | 37           | 3          | 1        | 2             | 15           | 18           |
| Jun 5-12, 2018     | 25                | 31           | 38           | 3          | 1        | 2             | 15           | 18           |
| Apr 25-May 1, 2018 |                   | 28           | 38           | 4          | 1<br>*   | 2             | 14           | 19           |
| Mar 7-14, 2018     | 26                | 28           | 41           | 3<br>3     |          | 1             | 17           | 18           |
| Jan 10-15, 2018    | 26                | 33           | 34           | 3          | 1        | 3             | 12           | 18           |
| Yearly Totals      | 25.7              | 20.0         | 27 6         | 3.0        | 0        | 2.0           | 147          | 18.3         |
| 2018               | 23.7              | 30.8<br>31.4 | 37.6<br>39.4 | 3.3        | .8       | 2.0<br>1.7    | 14.7<br>15.8 | 18.3         |
| 2017<br>2016       | 25.6              | 31.4         | 39.4         | 3.3<br>3.4 | .6<br>.5 | 2.2           | 15.8         | 18.7         |
| 2016               | 23.4              | 32.0<br>30.4 | 40.1         | 3.4<br>3.6 | .5<br>.4 | 2.2<br>1.8    | 14.0<br>16.4 | 17.0         |
| 2013               | 23.7              | 30.4         | 39.5         | 3.0        | .4<br>.7 | 2.0           | 16.4         | 16.5         |
| 2014 2013          | 23.2              | 32.1         | 38.3         | 2.9        | .5       | 2.0           | 16.0         | 16.0         |
| 2013               | 23.9              | 32.1         | 36.4         | 3.1        | .5       | 2.2           | 14.4         | 16.0<br>16.1 |
| 2012               | 24.7              | 32.3         | 37.4         | 3.1        | .5<br>.4 | 2.5           | 14.4<br>15.7 | 15.6         |
| 2011               | 25.2              | 32.5         | 35.2         | 3.6        | .4       | 2.5           | 14.5         | 13.0<br>14.1 |
| 2009               | 23.9              | 34.4         | 35.1         | 3.4        | .4       | 2.8           | 14.5<br>13.1 | 15.7         |
| 2009               | 25.7              | 36.0         | 31.5         | 3.6        | .3       | 3.0           | 10.6         | 15.2         |
| 2007               | 25.3              | 32.9         | 34.1         | 4.3        | .4       | 2.9           | 10.9         | 17.0         |
| 2006               | 27.8              | 33.1         | 30.9         | 4.4        | .3       | 3.4           | 10.5         | 15.1         |
| 2005               | 29.3              | 32.8         | 30.2         | 4.5        | .3       | 2.8           | 10.3         | 14.9         |
| 2004               | 30.0              | 33.5         | 29.5         | 3.8        | .4       | 3.0           | 11.7         | 13.4         |
| 2003               | 30.3              | 31.5         | 30.5         | 4.8        | .5       | 2.5           | 12.0         | 12.6         |
| 2002               | 30.4              | 31.4         | 29.8         | 5.0        | .7       | 2.7           | 12.4         | 11.6         |
| 2001               | 29.0              | 33.2         | 29.5         | 5.2        | .6       | 2.6           | 11.9         | 11.6         |
| 2001 Post-Sept 11  | 30.9              | 31.8         | 27.9         | 5.2        | .6       | 3.6           | 11.7         | 9.4          |
| 2001 Pre-Sept 11   | 27.3              | 34.4         | 30.9         | 5.1        | .6       | 1.7           | 12.1         | 13.5         |
| 2000               | 28.0              | 33.4         | 29.1         | 5.5        | .5       | 3.6           | 11.6         | 11.7         |
| 1999               | 26.6              | 33.5         | 33.7         | 3.9        | .5       | 1.9           | 13.0         | 14.5         |
| 1998               | 27.9              | 33.7         | 31.1         | 4.6        | .4       | 2.3           | 11.6         | 13.1         |
| 1997               | 28.0              | 33.4         | 32.0         | 4.0        | .4       | 2.3           | 12.2         | 14.1         |
| 1996               | 28.9              | 33.9         | 31.8         | 3.0        | .4       | 2.0           | 12.1         | 14.9         |
| 1995               | 31.6              | 30.0         | 33.7         | 2.4        | .6       | 1.3           | 15.1         | 13.5         |
| 1994               | 30.1              | 31.5         | 33.5         | 1.3        |          | 3.6           | 13.7         | 12.2         |
| 1993               | 27.4              | 33.6         | 34.2         | 4.4        | 1.5      | 2.9           | 11.5         | 14.9         |
| 1992               | 27.6              | 33.7         | 34.7         | 1.5        | 0        | 2.5           | 12.6         | 16.5         |
| 1991               | 30.9              | 31.4         | 33.2         | 0          | 1.4      | 3.0           | 14.7         | 10.8         |
| 1990               | 30.9              | 33.2         | 29.3         | 1.2        | 1.9      | 3.4           | 12.4         | 11.3         |
| 1989               | 33                | 33           | 34           |            |          |               |              |              |
| 1987               | 26                | 35           | 39           |            |          |               |              |              |

#### Key to Pew Research Center trends noted in the topline:

(U)

Pew Research Center/USA Today polls

17